

## **Background Briefing**

## HIGHER EDUCATION

Kyle I. Jen, Deputy Director

December 2011

The fiscal information in this background briefing is based on data through December 31, 2011.

### **Higher Education**

#### Article VIII of the State Constitution:

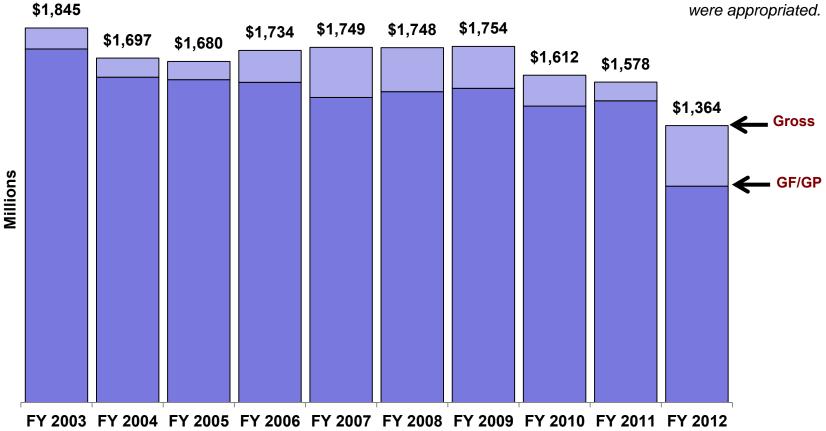
- Section 4: Requires Legislature to appropriate funds to maintain Michigan's 15 public universities.
- Section 5: Provides for elected boards of control for University of Michigan, Michigan State, and Wayne State.
- Section 6: Provides for appointed boards of control for remaining universities.
- Sections 5 and 6: Grants each university board control and direction of all expenditures from institution's funds.

Beginning in FY 2011-12, the Higher Education budget is included in the compiled School Aid Act, rather than a standard one-year budget bill.

## **Higher Education: Gross Appropriations**

FY 2011-12 Higher Education appropriations are \$480.7 million lower than they were in FY 2002-03 (26.1 percent, not adjusting for inflation).

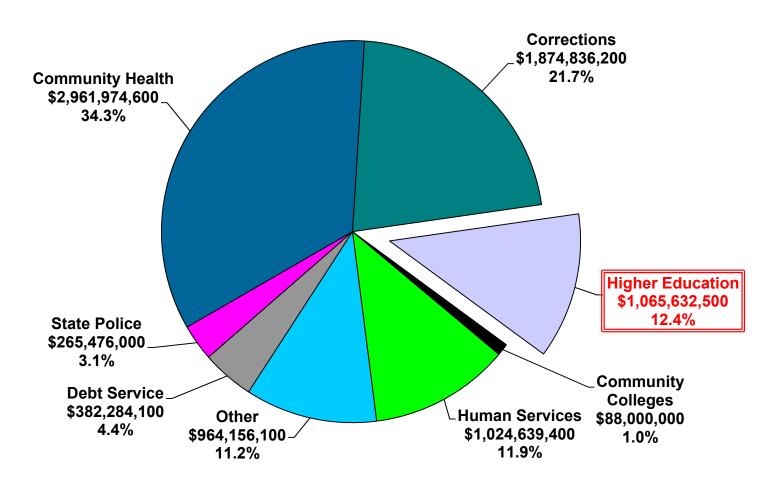
Note: Delayed payments in 2004 and 2007 shown in original year funds were appropriated.



## **Higher Education Share of State GF/GP**

Higher Education makes up 12.4% of the total state GF/GP budget

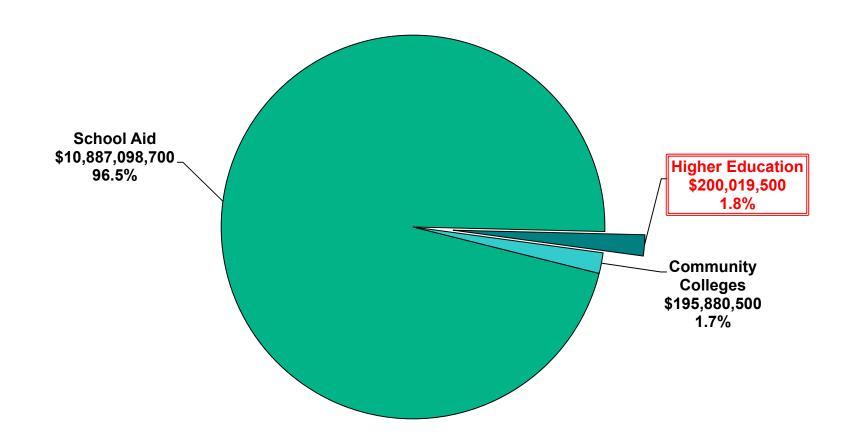
FY 2011-12 GF/GP Total = \$8,626,998,900



## **Higher Education Share of School Aid Fund**

The Higher Education budget receives 1.8% of the total state School Aid Fund (SAF)

FY 2011-12 SAF Total = \$11,282,998,700

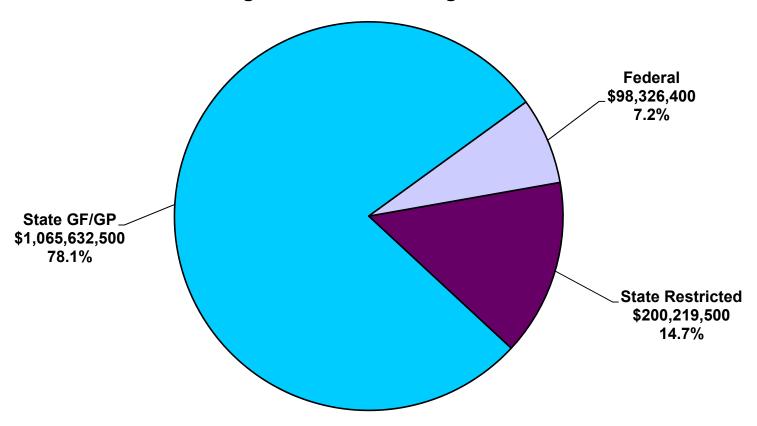


## **SOURCES OF FUNDING**

## **Higher Education Funding Sources**

In FY 2011-12, School Aid Fund revenue is being utilized to replace \$200.0 million in GF/GP funding for public universities. Federal TANF funds have replaced state funds for major financial aid programs.

**FY 2011-12 Higher Education Budget = \$1,364,178,400** 



# HIGHER EDUCATION APPROPRIATIONS

### **Higher Education Appropriations**

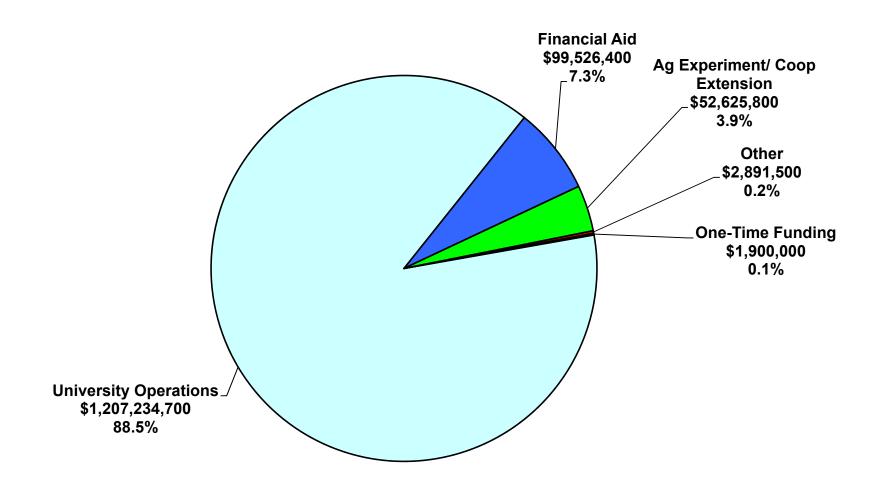
The Higher Education budget contains:

- Operational support to the state's 15 public universities
- Support for the Agricultural Experiment Station and Cooperative
   Extension Service operated by Michigan State University
- Funding for financial aid programs for students attending either public or private colleges/universities in Michigan
- Funding for various smaller higher education-related budget items

All but 7.5% of FY 2009-10 Higher Education funding is appropriated to the 15 public universities for operations or other purposes (Ag Experiment/Extension).

## **Higher Education Appropriations**

**FY 2011-12 Higher Education Budget = \$1,364,178,400** 

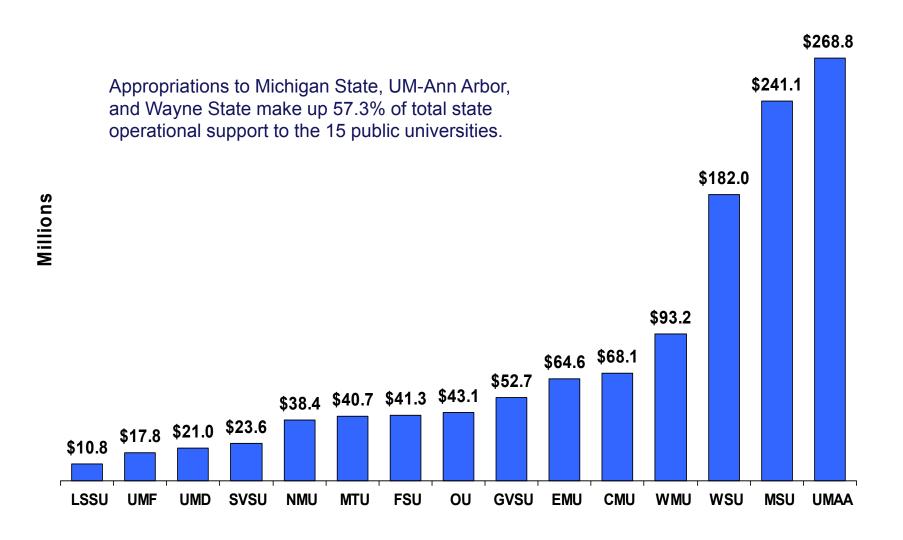


## **MAJOR BUDGET ISSUES**

### **Public Universities**

<u>University</u>	<b>Abbreviation</b>	<b>Founded</b>
Central Michigan University	CMU	1892
Eastern Michigan University	EMU	1849
Ferris State University	FSU	1884
Grand Valley State University	GVSU	1960
Lake Superior State University	LSSU	1946
Michigan State University	MSU	1855
Michigan Tech. University	MTU	1885
Northern Michigan University	NMU	1899
Oakland University	OU	1957
Saginaw Valley State University	SVSU	1963
University of Michigan – Ann Arbor	UMAA	1817
University of Michigan – Dearborn	UMD	1959
University of Michigan – Flint	UMF	1956
Wayne State University	WSU	1868
Western Michigan University	WMU	1903

## **FY 2011-12 University Operations Grants**



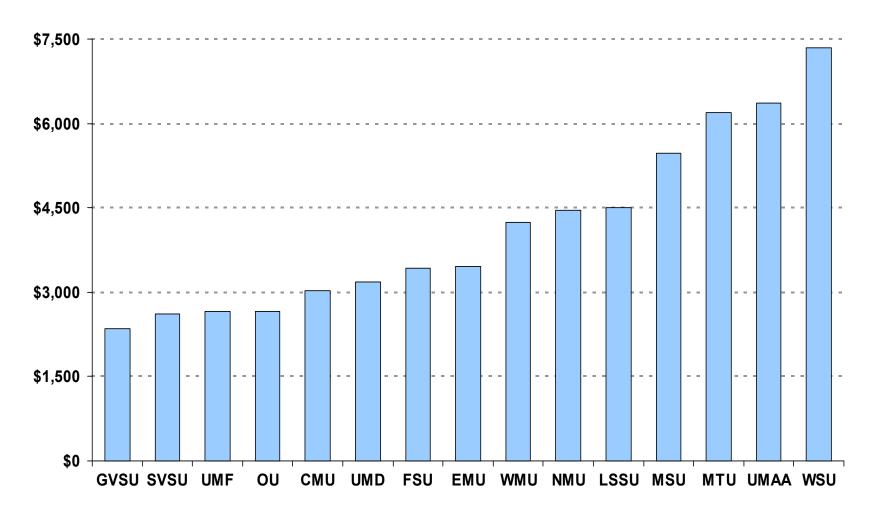
## **University Operations Funding**

- No constitutional or statutory provisions exist to govern distribution of funding to public universities. Decisions made on a year-to-year basis by the Legislature.
- Appropriations often calculated on a per-student basis to control for varying enrollments of universities. Calculation based on fiscal year equated students (FYES):
  - FYES = credit hours divided by 30 (at undergraduate level)
  - Calculation usually made using total FYES (undergraduates + graduates; residents + nonresidents)
- Methods used over last decade to determine funding changes have included:
  - Across-the-board adjustments
  - Per-FYES funding floor
  - Allocations based on various activity/outcome measures: enrollment, degree completions, research funds, Pell Grant recipients

FY 2011-12 budget act includes language stating legislative intent to allocate university operations funding using a performance incentive formula (yet to be developed) beginning in FY 2012-13.

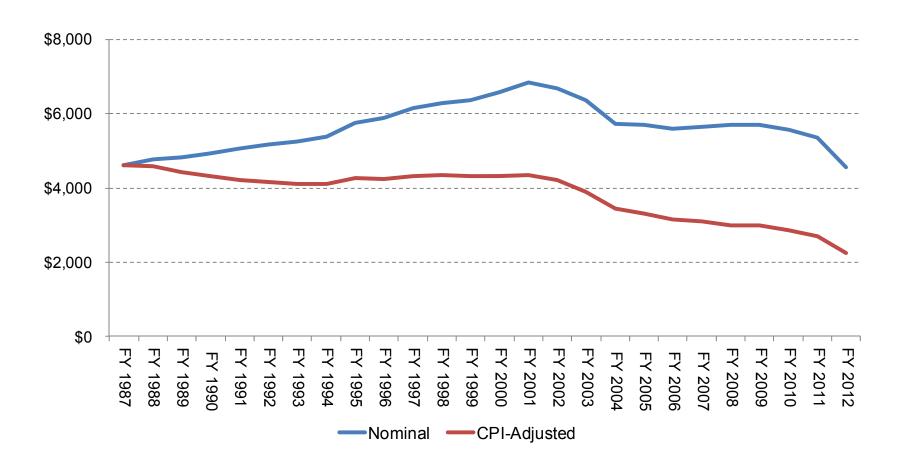
## **University Appropriations per Student**

FY 2011-12 appropriations per FY 2010-11 FYES vary from \$2,351 to \$7,341.



## Historical University Appropriations per Student

Total FY 2011-12 university appropriations per FYES are 33.4 percent lower than they were in FY 2000-01—or 48.6 percent lower on an inflation-adjusted basis.



#### **Tuition Restraint Incentive**

- FY 2011-12 budget adjustments for university operations:
  - 15.0% across-the-board reduction (\$213.1 million)
  - From remaining amounts, between 5.1% and 9.8% of each university's appropriation (based on average tuition increase over previous 5 years) was made contingency on compliance with tuition restraint provisions (\$83.0 million total)
- Tuition restraint provisions (resident undergraduate rates only):
  - Universities could not raise tuition for FY 2010-11 after February 1, 2011
  - Universities had to limit tuition increases for FY 2011-12 to 7.1% (statewide 5-year average)
- State budget director determined that all 15 universities complied with requirements and will receive tuition restraint incentive funds. In two cases (MSU/WSU), tuition increases were calculated based on higher summer semester rates in FY 2010-11.

## Ag Experiment and Extension

An appropriation of **\$52.6 million GF/GP** is made to Michigan State University to operate two statewide programs:

- Agricultural Experiment Station
   Agriculture research program operated by MSU at 14 facilities across state.
- Cooperative Extension Service Program jointly funded by counties to extend MSU's public service mission across state in a variety of program areas:
  - Agriculture and Natural Resources
  - Children, Youth, and Family (including 4-H)
  - Community Economic Development

Additional funding is received by Michigan State for these programs from federal, private, and local sources.

## **Financial Aid Programs**

#### Tuition Grants

Need-based awards to students attending independent colleges (\$1,512 maximum award for FY 2011-12; \$3.0 million cap for Baker College and Davenport University).

#### State Competitive Scholarships

Awards to students with both qualifying ACT score and financial need (\$575 maximum award for FY 2011-12).

#### Tuition Incentive Program

Payment of associate's degree tuition costs and up to \$2,000 for bachelor's degree for students eligible for Medicaid in middle/high school.

#### Project GEAR UP

Federally-funded awards targeted to students in urban school districts.

#### Robert C. Byrd Honors Scholarship Program

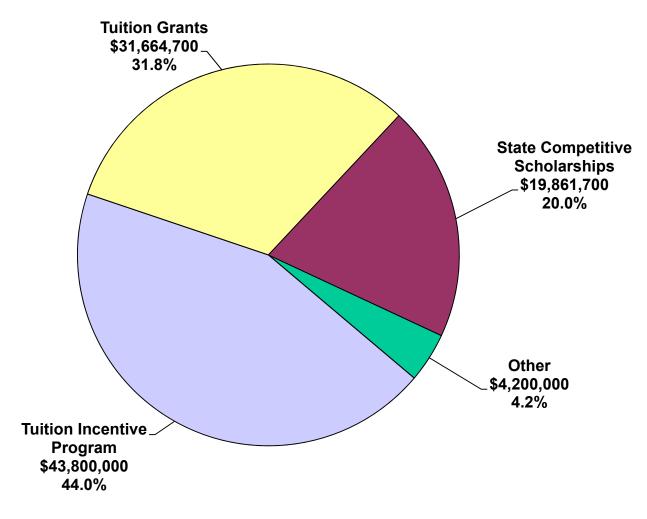
Federally-funded awards to outstanding high school graduates.

Children of Veterans Tuition Grant and Officer's Survivor Tuition Programs
 Grants to (1) children of deceased or disabled veterans and (2) children of police
 officers and firefighters killed in the line of duty.

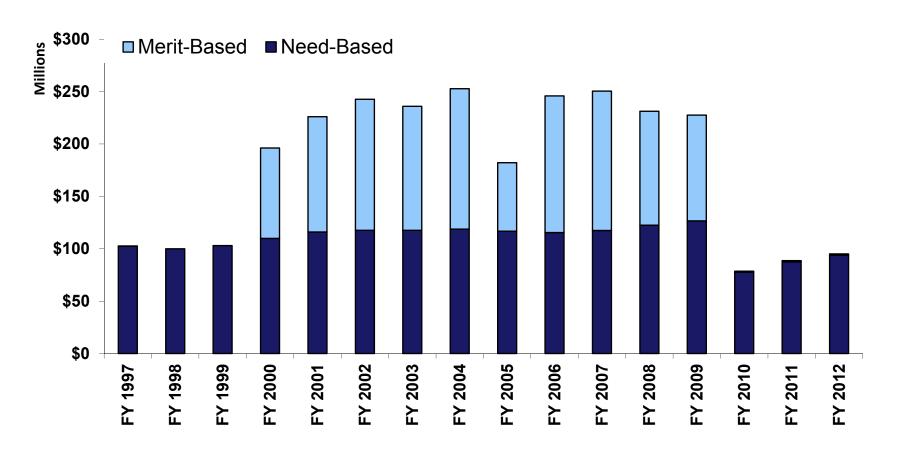
In recent years, federal Temporary Assistance to Needy Families (TANF) funding has been used in place of state funding for financial aid as part of TANF maintenance-of-effort plan.

## **Financial Aid Funding**

**FY 2011-12 Total = \$99,526,400** 



## **Changes in State-Funded Financial Aid by Category**

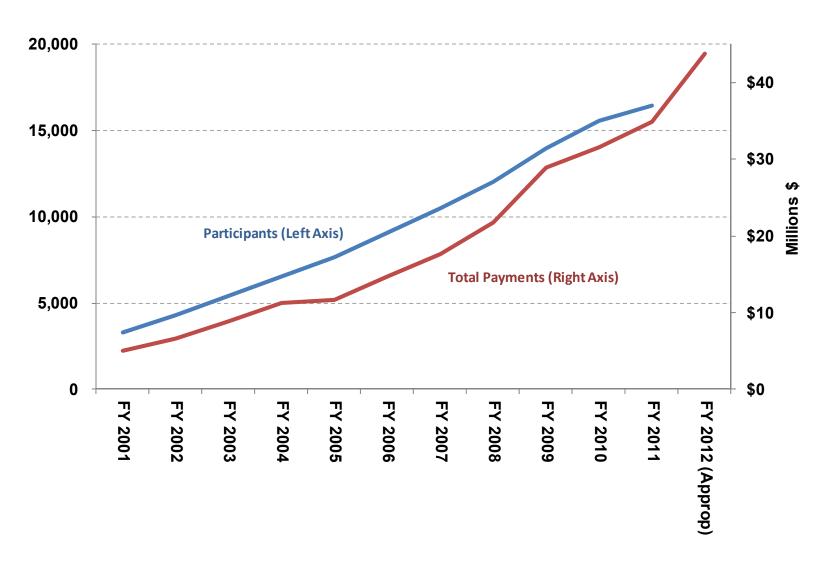


Note: Excludes federally-funded programs

## **Tuition Incentive Program (TIP)**

- Established in FY 1986-87 as incentive for low-income students to complete high school and enroll in college. Student's family must be Medicaid eligible for 24 months in a 36-month period to enroll in program.
- Program has two phases:
  - Phase I: Associate's degree tuition costs (limited to average community college tuition rate for students at private institutions)
  - Phase II: Up to \$2,000 total toward completion of bachelor's degree
- Large potential pool of participants: Department of Treasury sends out nearly 200,000 letters to eligible students each year.
- Over 75% of Phase I students enrolled at community colleges. Number of students claiming Phase II awards much smaller.
- Because of increasing participation rates, program costs have increased from \$5.0 million in FY 2000-01 to \$43.8 million in FY 2011-12. Currently, over 16,000 students are receiving TIP assistance.

## **TIP Participation/Expenditure Growth**



### Other Higher Education Programs

- King-Chavez-Parks: \$2.7 million GF/GP
  Grant programs to increase participation of academically or economically disadvantaged students in postsecondary education.
  Additional funds allocated from public university base appropriations.
- Higher Education Database: \$105,000 GF/GP
   Maintenance of Higher Education Institutional Data Inventory (HEIDI), to which public universities submit enrollment/finance data annually.
- Midwestern Higher Education Compact: \$95,000 GF/GP
   Dues for interstate compact to realize economies of scale and provide other higher education-related assistance.

## **One-Time Appropriations**

Three appropriations totaling **\$1.9 million GF/GP** are included in FY 2011-12 boilerplate language on a "one-time basis only":

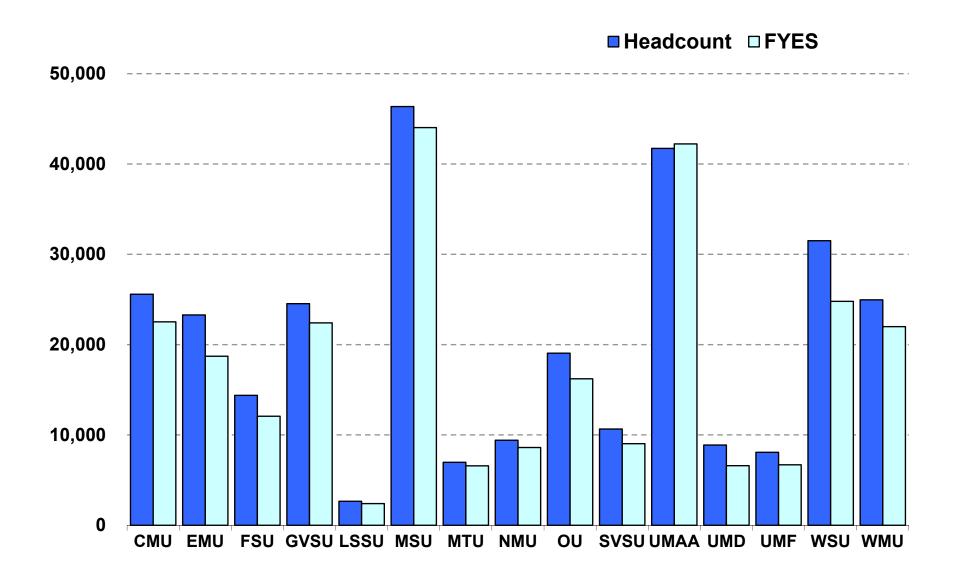
- \$500,000 GF/GP for the Autism Collaborative Center at Eastern Michigan University
- \$1.2 million for the Facility for Rare Isotope Beams at Michigan State University
- \$200,000 GF/GP for economic development and commercialization at Western Michigan University

## **PUBLIC UNIVERSITY DATA**

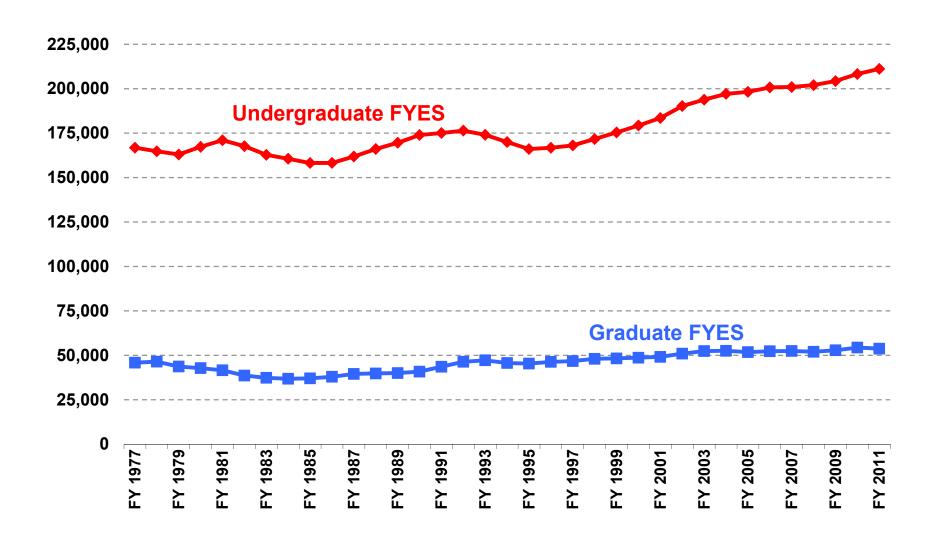
## **Key Data Definitions**

- Pursuant to statutory and budget act requirements, the 15 public universities annually submit enrollment, finance, and other institutional data to the state's Higher Education Institutional Data Inventory (HEIDI).
- Enrollment definitions:
  - Student Headcount: Number of individual students enrolled for at least one class at a university.
  - Fiscal Year Equated Students (FYES): Calculated equivalent of the number of full-time students enrolled at a university.
- Finance definitions:
  - Current Fund: All revenue/expenditures for current operations—including auxiliary operations, such as hospitals and dormitories, and operations funded from restricted sources, such as research grants.
  - General Fund: Subset of current fund revenue/expenditures for instruction and related activities; nearly all general fund revenue received through state appropriations and student tuition/fees.

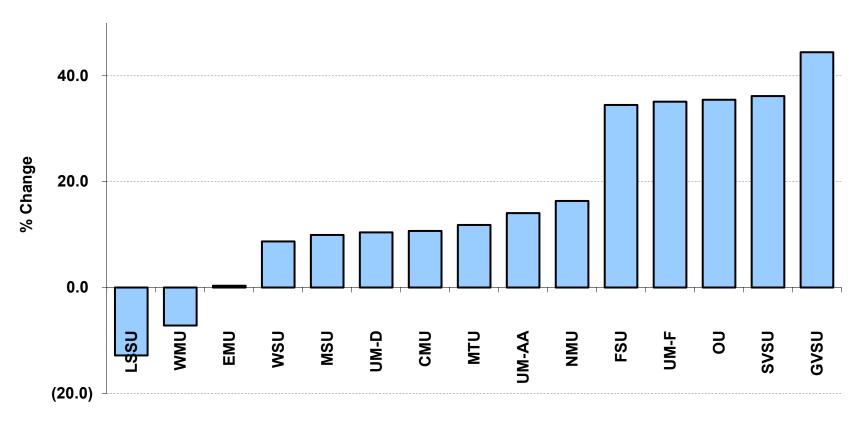
## **FY 2010-11 Public University Enrollments**



## **Public University Enrollment History**



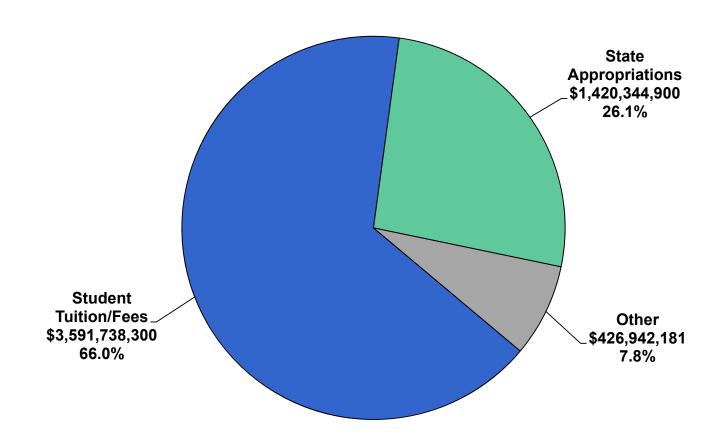
## University Enrollment Growth FY 2000-01 to FY 2010-11



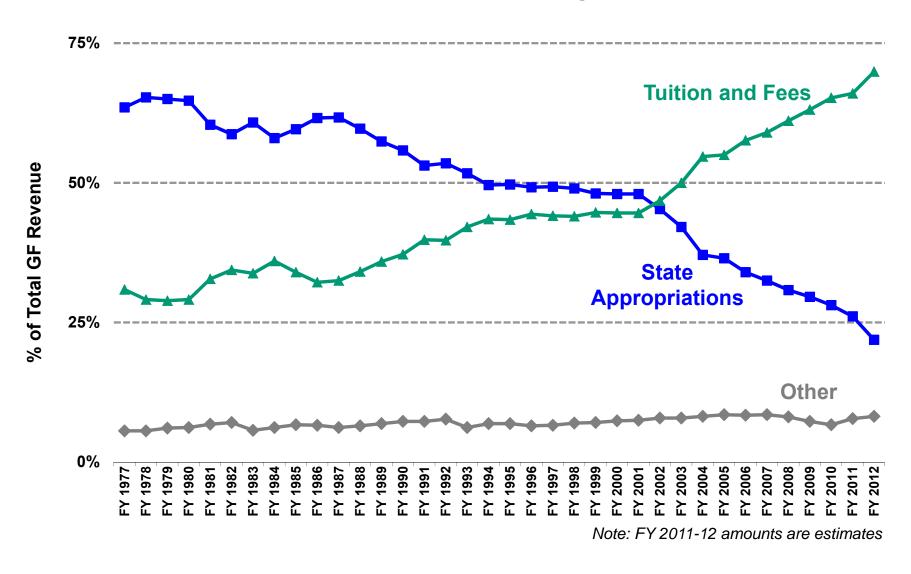
Note: Changes based on total Fiscal Year Equated Students (FYES)

## **Public University General Fund Revenue**

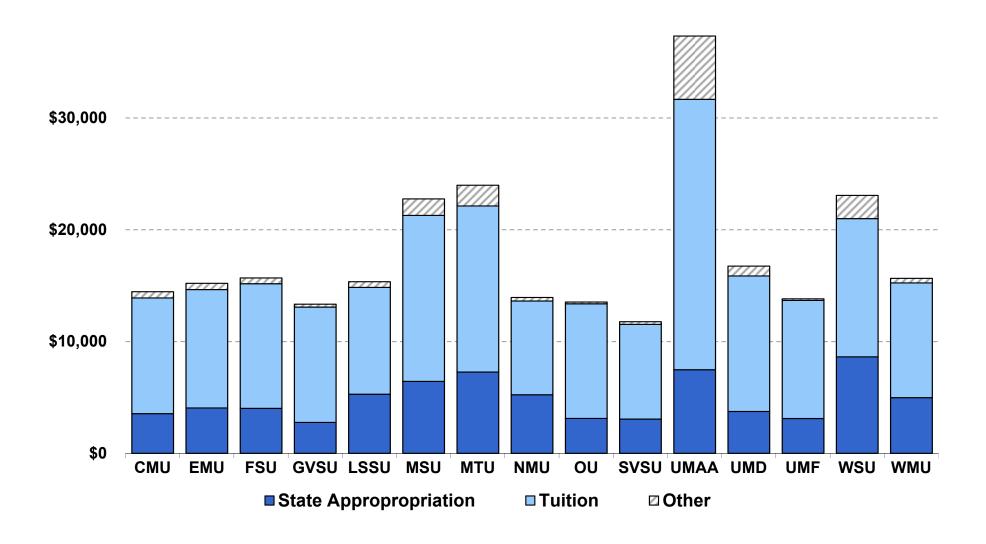
**FY 2009-10 Total = \$5.4 Billion** 



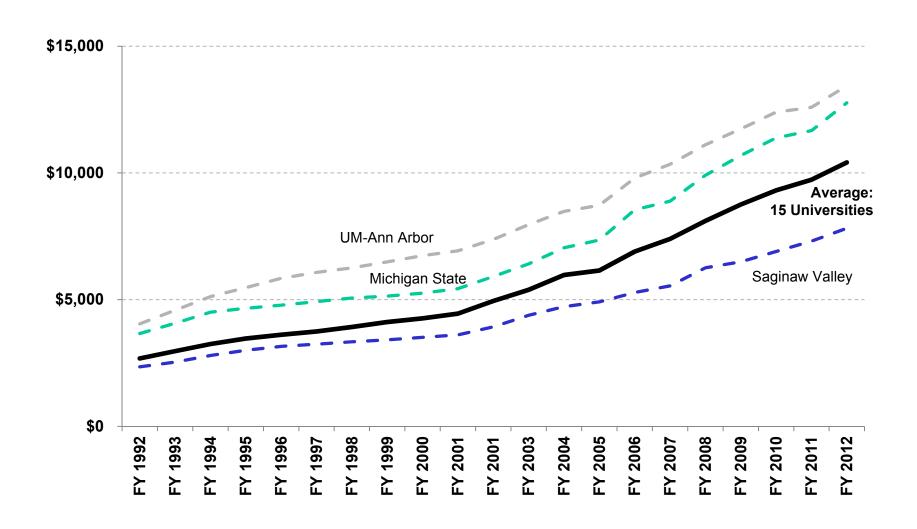
## Public University General Fund Revenue Source History



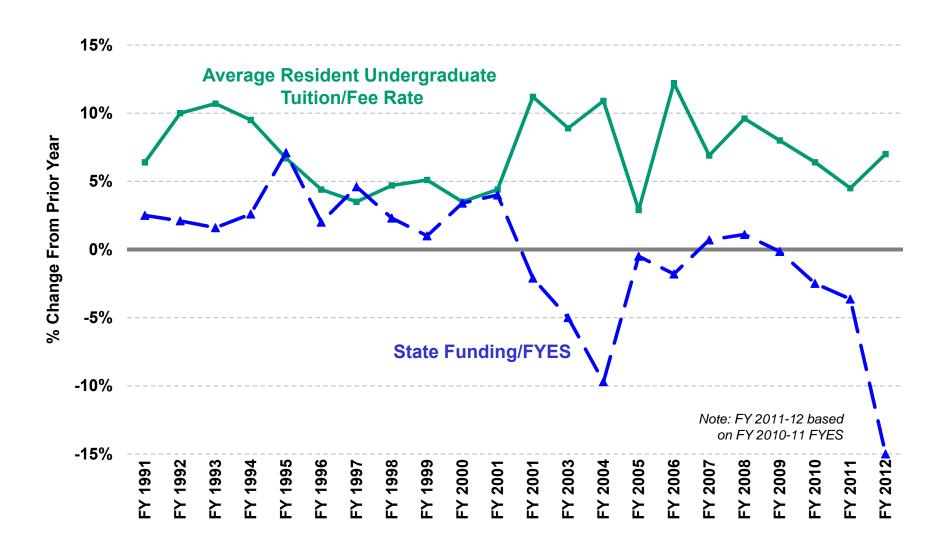
## Public University General Fund Revenue per FYES: FY 2010-11



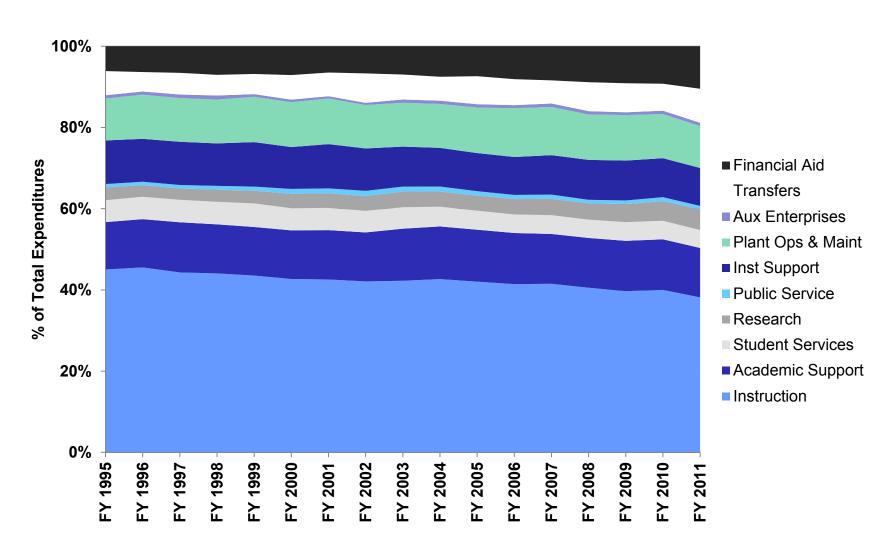
### Average Resident Undergraduate Tuition and Fee Rate



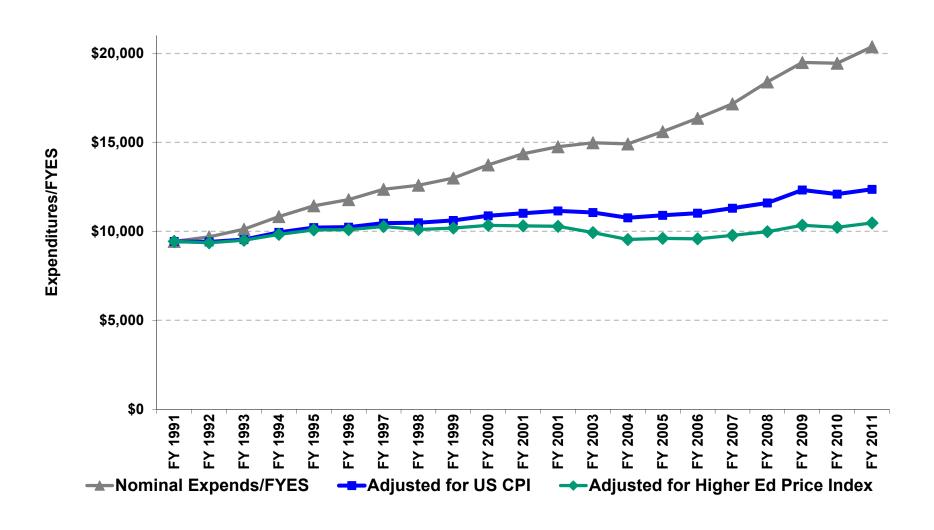
## **Tuition Rates and State Funding**



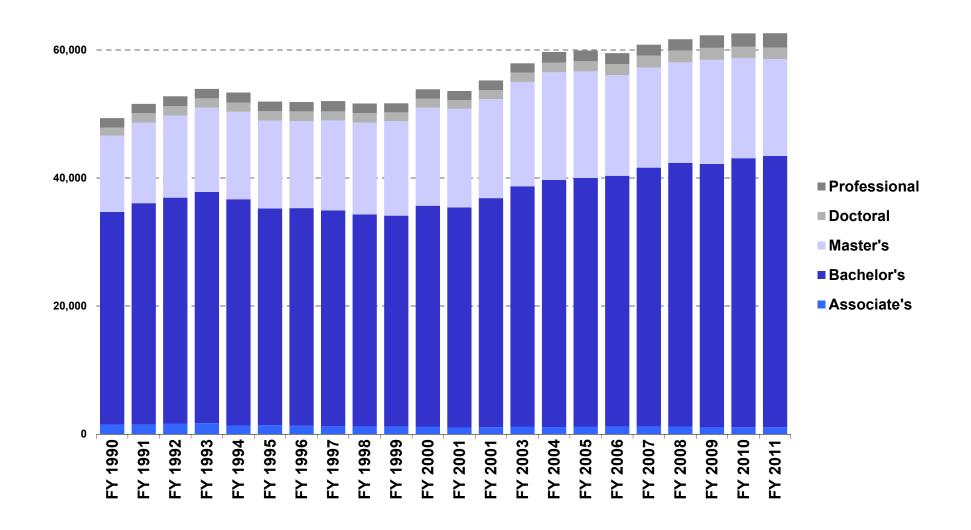
## Public University General Fund Expenditures



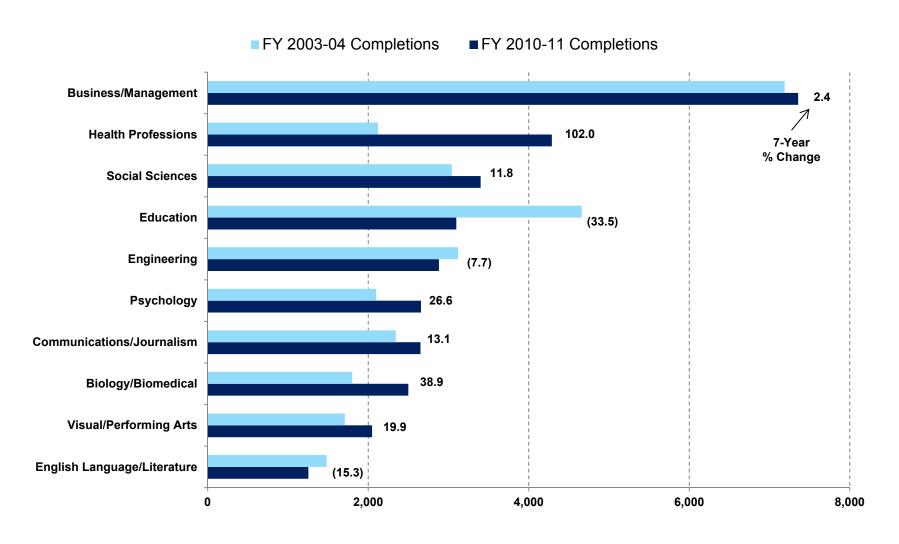
## Total Public University General Fund Expenditures per FYES



## **Degree Completions at Public Universities**



## Major Public University Bachelor's Degree Program Areas



## For more information about the Higher Education budget, contact:

Kyle I. Jen kjen@house.mi.gov (517) 373-8080